

High Schools

Parent Climate Survey Spring 2022



Report created by Panorama Education






Summary

Topic Description	Results	Compa	Comparison		
Communication with School	78% • 5 since last survey	86%	Washoe County School District		
Family Efficacy How confident families are with regard to key parenting skills.	63% • 7 since last survey	70%	Washoe County School District		
Learning Behaviors Families' perceptions of their child's learning-related behaviors.	54% • 4 since last survey	57%	Washoe County School District		
Physical Safety	80% • 7 since last survey	87 %	Washoe County School District		
Quality Education	76% 5 since last survey	85%	Washoe County School District		
Relationships / Respect	77% • 4 since last survey	86%	Washoe County School District		
School Fit Families' perceptions of how well a school matches their child's developmental needs.	51% • 6 since last survey	62%	Washoe County School District		
Supportive Place	72%	81%	Washoe County School District		



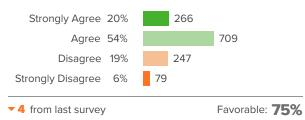
1,312 responses

Communication with School

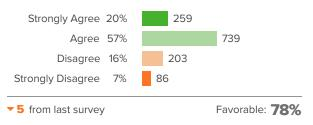


How did people respond?

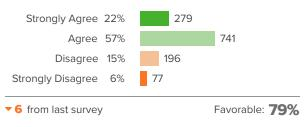
Q.1: I am kept informed about my child's ongoing learning and progress.



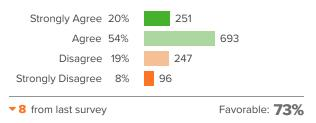
Q.2: My child's teacher(s) are available to discuss my child's learning needs with me.



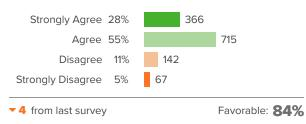
Q.3: I am kept informed about my child's behavior.



Q.4: I am satisfied with the opportunities for me to be involved in my child's school.



Q.5: Teachers at my child's school update grades and assignments on the Infinite Campus Parent Portal at least twice a month.



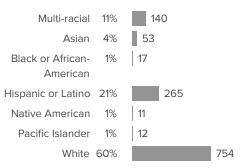
Demographics

How did people respond?

Q.1: What grade is your child currently in at this school? (Please select only ONE)

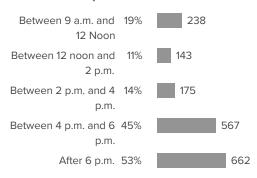
Pre-Kindergarten	0%	0		
Kindergarten	0%	1		
1st Grade	0%	2		
2nd Grade	0%	1		
3rd Grade	0%	1		
4th Grade	0%	2		
5th Grade	0%	1		
6th Grade	0%	0		
7th Grade	0%	2		
8th Grade	0%	3		
9th Grade	32%			414
10th Grade	28%			355
11th Grade	24%		3	807
12th Grade	15%		196	

Q.2: What is your race or ethnicity? (Please select only ONE.)

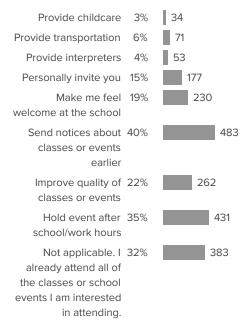




Q.3: What is the best time of day for you to attend school workshops or events? (Please SELECT ALL THAT APPLY)




Q.4: What can your child's school do to help make it easier to attend classes or events that might interest you? (Please SELECT ALL THAT APPLY)



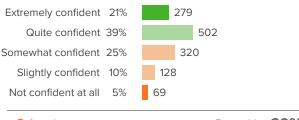


Family Efficacy



How did people respond?

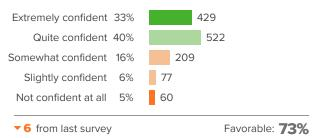
Q.1: How confident are you that you can help your child develop good friendships?



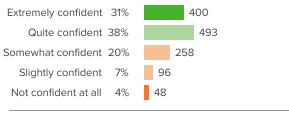
8 from last survey

Favorable: 60%

Q.2: How confident are you in your ability to make choices about your child's schooling?



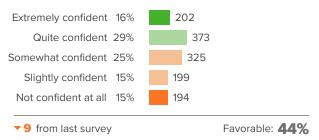
Q.3: How confident are you that you can motivate your child to try hard in school?



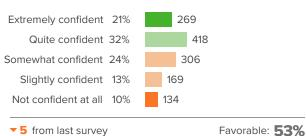
4 from last survey

Favorable: **69%**

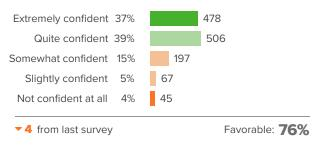
Q.4: How confident are you in your ability to connect with other parents?



Q.5: How confident are you in your ability to make sure your child's school meets your child's learning needs?

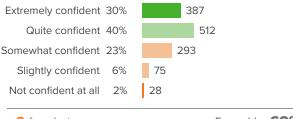


Q.6: How confident are you in your ability to support your child's learning at home?





Q.7: How confident are you in your ability to help your child deal with his/her emotions appropriately?



8 from last survey

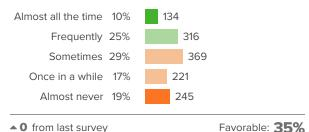
Favorable: 69%



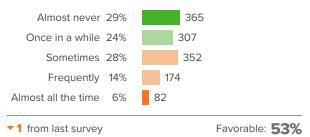
Learning Behaviors



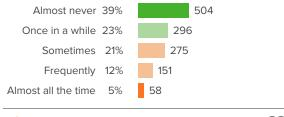
Q.1: How often does your child read for fun?



Q.2: How often does your child struggle to get organized for school?



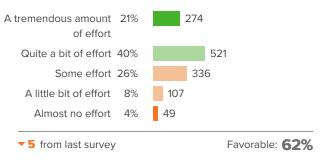
Q.3: How often does your child give up on learning activities that s/he finds hard?



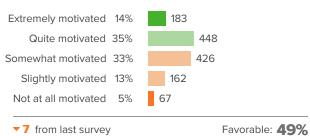
6 from last survey

Favorable: 62%

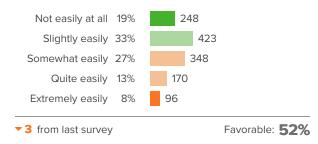
Q.4: How much effort does your child put into schoolrelated tasks?



Q.5: How motivated is your child to learn the topics covered in class?

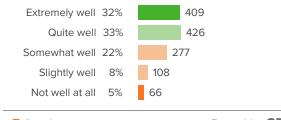


Q.6: When working on school activities at home, how easily is your child distracted?





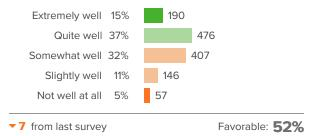
Q.7: On average, how well does your child work independently on learning activities at home?



7 from last survey

Favorable: 65%

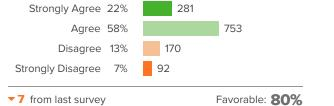
Q.8: In general, how well does your child learn from feedback about his/her work?

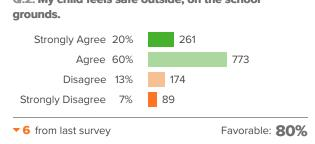




Physical Safety







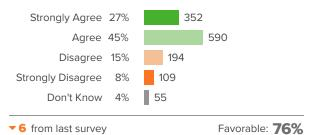


Quality Education

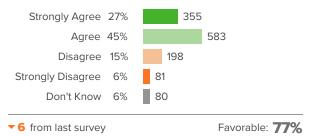


How did people respond?

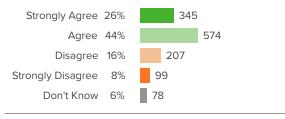
Q.1: My child is receiving the kind of instruction that is appropriate for his or her abilities.



Q.2: My child's teacher(s) set high expectations for my child's individual learning.



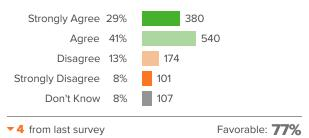
Q.3: My child's teacher(s) provide my child with all of the accommodations needed to do well in his or her classes.



4 from last survey

Favorable: 75%

Q.4: If my child needs extra help, the teacher(s) are available.

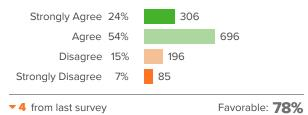




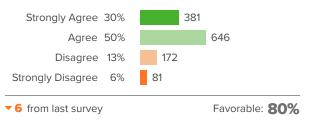
Relationships / Respect



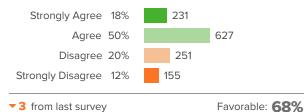
Q.1: Staff at my child's school really care about my child.



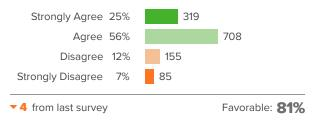
Q.2: My child has at least one staff member at the school in whom they can confide.



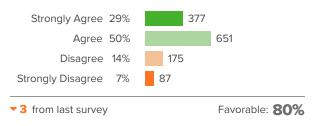
Q.3: The rules and expectations for behavior are the same for every student at my child's school.



Q.4: My child is treated fairly by all teachers and staff, no matter his or her race, cultural, or family background.



Q.5: I have at least one staff member I can contact when I want to discuss my child's education.



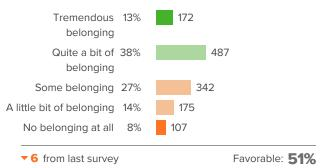


School Fit

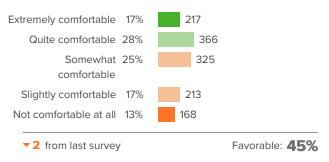


now all people respond?

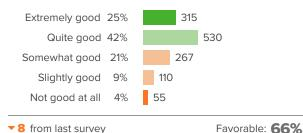
Q.1: How much of a sense of belonging does your child feel at his/her school?



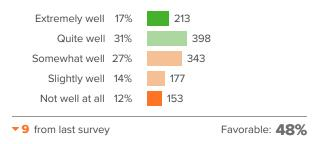
Q.2: How comfortable is your child in asking for help from school adults?



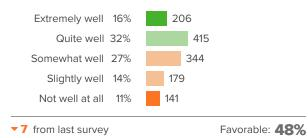
Q.3: Given your child's cultural background, how good a fit is his/her school?



Q.4: How well do you feel your child's school is preparing him/her for his/her next academic year?

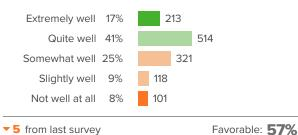


Q.6: At your child's school, how well does the overall approach to discipline work for your child?



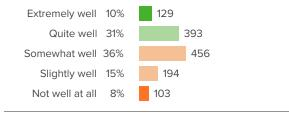
Q.5: How well do the activities offered at your child's

school match his/her interests?





Q.7: How well do the teaching styles of your child's teachers match your child's learning style?

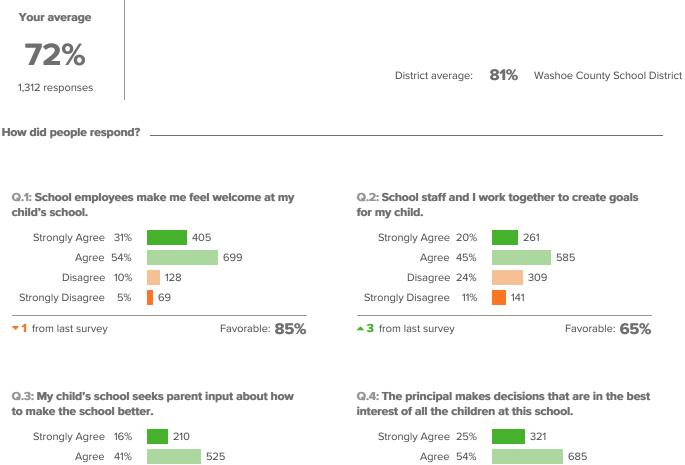


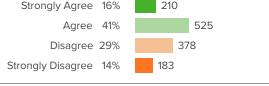
5 from last survey

Favorable: 41%



Supportive Place





▼3 from last survey

Favorable: 57%

